### INVESTMENT STRATEGY

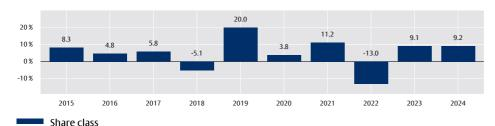
The Fund pursues an active investment approach. The Fund Manager can invest flexibly in the asset classes that appear attractive from his/her point of view in the respective capital market environment; the equity component is at least 25 per cent.

The basis for asset allocation is the Fund's own independent investment world view. The Fund deliberately does not follow any benchmark index. The primary objective is to generate sustainably attractive returns. Whether an individual investment is attractive is assessed within the framework of a thorough company analysis.

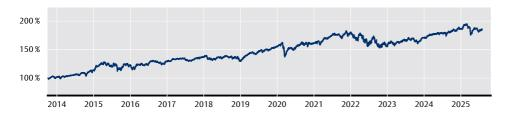
The risk-reward ratio is decisive for every investment decision; the potential return must clearly overcompensate for any risk of loss. The portfolio structure is based on the five guidelines of the Flossbach von Storch Pentagram diversification, quality, flexibility, solvency, and value. The composition of the portfolio is made by the Fund Manager exclusively in accordance with the criteria defined in the investment policy and is regularly reviewed and adjusted if necessary

The investment strategy includes in-house valuation models, ESG integration, engagement, and the exercise of voting rights. In addition, exclusion criteria defined within the Sub-Fund's investment policy are taken into account. The Sub-Fund is categorized as an Article 8 product within the definition of the Disclosure Regulation (EU) 2019/2088 (SFDR). For detailed information on the objectives and investment policy, please refer to the current Sales Prospectus and the Key Information Document (PRIIP-KID).

## ANNUAL PERFORMANCE IN EUR (IN %)



## PERFORMANCE IN EUR SINCE 1 OCTOBER 2013



# ACCUMULATED AND ANNUALISED PERFORMANCE IN EUR (GROSS, IN %)

	1 month	2025 YTD*	2025 YTQ*	1 year	3 years	5 years	10 years	since inception 01.10.13
Accumulated	+1.3 %	-0.9 %	-2.2 %	+2.9%	+10.4%	+18.2 %	+49.1 %	+84.6 %
Annualised				+2.9%	+3.4%	+3.4%	+4.1 %	
				Source: D	epositary and	l Flossbach vo	n Storch, sta	tus: 31.07.25

## **EXPLANATORY NOTES REGARDING PERFORMANCE**

Past performance is no indication of current or future performance. The performance data do not take into account the commissions and costs incurred in the issue and redemption of units, which may reduce the performance. Exemplary model calculation assuming a front-end load of 5%: an investor wishes to purchase units for 1,000 EUR (or CHF). With a maximum front-end load of 5%, he must pay a one-time fee of EUR 50 (or CHF) on purchase. Custody account costs may also be incurred. Please refer to the cost details presented in this document to determine the maximum front-end load for the unit class of the subfund. Where performance is compared to a benchmark, such a comparison is provided for information purposes only and does not imply any obligation on the part of the fund manager to achieve the level of the benchmark or replicate its performance.

**CATEGORY: MULTI ASSET** Data as per 31 July 2025

## CH LI ADVERTISEMENT | Page 1 of 4

## FUND DETAILS

WKN	A1W17Y		
ISIN	LU0952573482		
Valor number	21968023		
Domicile	Luxembourg		
SFDR Category	Article 8		
Share class	R		
Fund currency	EUR		
Launch date	1 October 2013		
Financial year end	30 September		
Income utilisation	Distribution		
Authorised for distribution	AT, CH, DE, LI, LU		
Fund type	UCITS / FCP		
Fund assets	10.52 billion EUR		
Redemption price	167.61 EUR		
Minimum subsequent investment	none		
Minimum subsequent	none		
Minimum subsequent investment	1.62 % p.a.		
Minimum subsequent investment  Costs <sup>1</sup> Ongoing charges  which includes a management fee of	1.62 % p.a.		
Minimum subsequent investment  Costs <sup>1</sup> Ongoing charges  which includes a management fee of	1.62 % p.a. 1.47 % p.a.		
Minimum subsequent investment  Costs <sup>1</sup> Ongoing charges  which includes a management fee of	1.62 % p.a.  1.47 % p.a.  0.04 % p.a.  Up to 10% of the gross unit value performance, but no more than 2.5% of the average value of the sub-fund's assest during the accounting period, provided that th gross unit value at the end of an accounting period exceeds the unit value at the end of the preceding accounting periods of the last 5 years (see the prospectus for further details). The payment is made annually at the end of the accounting accounting the payment is made annually at the end of the accounting accounting the payment is made annually at the end of the accounting the payment is made annually at the end of the accounting periods of the accounting the payment is made annually at the end of the		
Minimum subsequent investment  Costs 1  Ongoing charges  which includes a management fee of  Transaction costs  Performance fee	1.62 % p.a.  1.47 % p.a.  0.04 % p.a.  Up to 10% of the gross unit value performance, but no more than 2.5% of the average value of the sub-fund's assest during the accounting period, provided that th gross unit value at the end of an accounting period exceeds the unit value at the end of the preceding accounting periods of the last 5 years (see the prospectus for further details). The payment is madannually at the end of the accounting period.  0.00 %		
Minimum subsequent investment  Costs 1  Ongoing charges  which includes a management fee of  Transaction costs  Performance fee  Redemption fee  Exchange commission	1.62 % p.a.  1.47 % p.a.  0.04 % p.a.  Up to 10% of the gross unit value performance, but no more than 2.5% of the average value of the sub-fund's assets during the accounting period, provided that th gross unit value at the end of an accounting period exceeds the unit value at the end of the preceding accounting periods of the last 5 years (see the prospectus for further details). The payment is madannually at the end of the accounting period.  0.00 %  up to 3.00 %		
Minimum subsequent investment  Costs 1  Ongoing charges  which includes a management fee of  Transaction costs  Performance fee  Redemption fee	1.62 % p.a.  1.47 % p.a.  0.04 % p.a.  Up to 10% of the gross unit value performance, but no more than 2.5% of the average value of the sub-fund's assets during the accounting period, provided that th gross unit value at the end of an accounting period exceeds the unit value at the end of the preceding accounting periods of the last 5 years (see the prospectus for further details). The payment is madannually at the end of the accounting period.  0.00 %  up to 3.00 %  the units to be purchased for		

## Management company

Flossbach von Storch Invest S.A. 2, rue Jean Monnet

2180 Luxembourg, Luxembourg

www.fvsinvest.lu

## Depositary

BNP PARIBAS, Succursale de Luxembourg

60, avenue J.F. Kennedy, L-1855 Luxembourg, Luxembourg

<sup>1</sup> In addition to the management fee, the fund is charged further costs such as transfer agent fees, transaction costs, and various other charges. Further information about ongoing and one-off costs can be found in the key information document (PRIIP-KID), the sales prospectus, and the most recent annual report.

YTD: Most recent month-end performance since the beginning of the year YTQ: Performance since the beginning of the year to the end of the most recent quarter



### **TOP 10 EQUITY POSITIONS (IN %)**

1.	RECKITT BENCKISER GROUP	3.60%	
2.	DEUTSCHE BÖRSE	2.71%	
3.	UNILEVER	2.70%	
4.	ADIDAS	2.68%	
5.	MERCEDES-BENZ GROUP	2.66 %	
6.	AMAZON.COM	2.65 %	
7.	LEGRAND	2.49%	
8.	MICROSOFT	2.48%	
9.	ROCHE HOLDING	2.46 %	
10.	DIAGEO	2.45 %	
Source: Depositary and Flossbach von Storch,			

### TOP 10 SECTORS FOR EQUITIES (IN %)

1.	Consumer Staples	18.71%
2.	Consumer Discretionary	18.25 %
3.	Health Care	17.42 %
4.	Financials	15.54%
5.	Information Technology	14.75%
6.	Industrials	10.38%
7.	Communication Services	3.96%
8.	Materials	0.98%

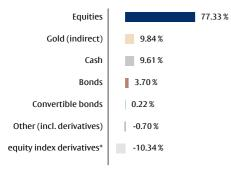
Source: Depositary and Flossbach von Storch, status: 31.07.25

status: 31.07.25

At present 67 securities are included in the portfolio, of which 55 are equities.

.....

### **ASSET ALLOCATION (IN %)**

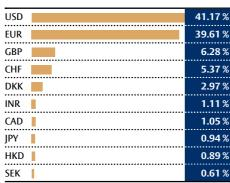


\* Please note: equity index derivatives may include futures and delta-weighted options on indices

Source: Depositary and Flossbach von Storch,

status: 31.07.25

## **CURRENCIES AFTER HEDGING IN EUR (IN %)**



Source: Depositary and Flossbach von Storch

status: 31.07.25

## MONTHLY COMMENTARY

The upward trend on the US equity market continued in July, leaving Donald Trump's tariff shock behind and reaching a new high. The trade agreements announced by the USA with Japan and the EU had a positive effect, as they suggest that tariff increases will be less drastic than originally feared. At the same time, the major US technology companies posted impressive quarterly results. The US dollar also recovered somewhat after the sharp losses of the previous months. The MSCI World Equity Index benefited from this due to its high US equity allocation. Measured in euros, the index gained 3.9%. This was significantly more than European equities, which ended July largely unchanged. There was also little change in bond yields and the price of gold.

Despite the renewed positive sentiment, many questions remain unanswered regarding tariff policy, particularly the specific details of implementation. Company executives confirm a lack of predictability, repeated adjustments to trading conditions and, as a result, subdued demand on the customer side. Numerous companies have therefore already been forced to revise their annual forecasts downwards. By contrast, major technology companies, such as Microsoft and Meta, achieved impressive growth rates, even helping the S&P 500 index in the US reach a new high.

The Fund's biggest winners included shares in consumer goods company Reckitt Benckiser, medical technology company Thermo Fisher and Legrand, a specialist in electrical and digital building infrastructure. All three companies posted significant gains after reporting strong quarterly results. Legrand also continued to benefit from Al-driven demand for data centre capacity. BMW was also among the positive contributors in July due to hopes of a reduction in the tariffs originally imposed. By contrast, Novo Nordisk shares performed poorly following an adjustment to its full-year forecast. The company has recently suffered from increasing competition and announcements by the US president that he intends to put pressure on drug prices. At Adidas, despite good quarterly figures, uncertainties prevailed regarding the actual tariffs to be paid on its products, which are mainly manufactured in Southeast Asia. The equity allocation increased slightly from the previous month to 77.3 % (gross), but this is still offset by temporary hedging on the S&P 500 and EURO STOXX 50 of around 10 percentage points.

**CATEGORY: MULTI ASSET** Data as per 31 July 2025

CH LI ADVERTISEMENT | Page 2 of 4

## **FUND MANAGEMENT**



"Active, benchmark independent portfolio management always starts with a blank sheet of

Dr. Bert Flossbach Simon Jäger, CFA Dr. Kai Lehmann, CFA Jonas Nahry Dr. Tobias Schafföner

### **AWARDS**

## Morningstar Rating™ overall\*:



\* Morningstar Rating™ overall: © (2025) Morningstar Inc. All rights reserved. The information contained herein: (1) is protected by copyright for Morningstar and / or its content providers; (2) may not be copied or distributed, and (3) is not guaranteed with regard to its accuracy, completeness, or timeliness. Neither Morningstar nor its content providers are liable for any damages or losses that may result from the use of this information. Ratings refer to the previous month.

For more information on Morningstar's ratings, please visit: http://www.morningstar.co.uk/uk/help/Methodol

ogy.aspx

The Morningstar Rating shown here is based on a so-called "Track Record Extension". This extension of the performance history implies that a back-calculation has taken place. The performance which is given dates back to before the launch of these sub-funds. The simulated performance corresponds to the methodology which is set out in the relevant Morningstar Extended Performance Methodology Paper. For more information please go to:

http://www.morningstar.co.uk/uk/glossary/12610 6/track-record-extension.aspx

status: 30.06.25



## **OPPORTUNITIES**

- + Flexible investment policy without benchmarking.
- + Risk is broadly diversified by investing in a range of asset classes (e.g. equities, bonds, convertible bonds and precious metals ?). Market potential can be exploited by investing across a wide range.
- + Investing in assets denominated in a foreign currency can have a positive impact on unit values as a result of exchange rate movements.
- + Derivatives can be used to increase potential yields.
- + Precious metals? (e.g. in the form of gold) can be used to increase potential yields.

#### RISKS

- Market risks: The securities in which the Management Company invests the sub-fund assets present opportunities for gain but also the possibility of risk. The ESG criteria restrict the selection of target investments in terms of category and number, sometimes considerably. If a sub-fund invests directly or indirectly in securities and other assets, it is subject to many general trends and tendencies on the markets, which are sometimes attributable to irrational factors, particularly on the securities markets. Losses can occur when the market value of the assets decreases against the cost price. If a unit holder disposes of units in a sub-fund at a time when the quoted price of the sub-fund assets is less than at the time of investment, then the unit holder will not recover the full value of the investment. While each sub-fund constantly strives to achieve growth, growth cannot be guaranteed. The risk exposure of the investor is, however, limited to the sum invested. There is no obligation to make additional capital contributions beyond investors' investments.
- Currency risks: If a sub-fund holds assets which are denominated in foreign currencies, it shall be subject to currency risk. In the event of a devaluation of the foreign currency against the reference currency of the subfund, the value of the assets held in foreign currencies shall fall.
- Credit risks: The fund may invest part of its assets in bonds. The issuers of these bonds could become insolvent, causing the bonds to lose some or all of their value.
- Interest change risks: Investing in securities at a fixed rate of interest is connected with the possibility that the current interest rate at the time of issuance of a security could change. If the current interest rate increases as against the interest at the time of issue, fixed rate securities will generally decrease in value. Conversely, if the current interest rate falls, fixed rate securities will increase.
- Risks relating to the use of derivatives: The fund may enter into derivative transactions for the purposes listed in the key information document (PRIIP-KID) and the sales prospectus. This means increased opportunities, but also increased risk of losses. The use of derivatives to hedge against losses may also reduce the profit opportunities of the fund.
- Risks of precious metals and commodities: Precious metals and commodities may be subject to greater price fluctuations. Trading prices may also fall.

Please read the Prospectus and particularly the RISK WARNINGS section and the specific annex of the subfund to understand the risks and benefits of this product.

CATEGORY: MULTI ASSET Data as per 31 July 2025

CH LI ADVERTISEMENT | Page 3 of 4

### **INVESTOR PROFILE**

## **GROWTH-ORIENTED:**

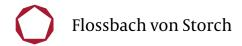
The fund is appropriate for growth-oriented investors. Due to the composition of the net subfund assets, there is a high degree of risk but also a high degree of profit potential. The risks may consist in particular of currency risk, credit risk and price risk, as well as market interest rate risks.

## **INVESTMENT HORIZON:**

Long-term: ≥ 5 years

#### RISK INDICATOR

The risk indicator assumes you keep the product for 5 years. The actual risk can vary significantly if you cash in at an early stage and you may get back less. The summary risk indicator is a guide to the level of risk of this product compared to other products. It shows how likely it is that the product will lose money because of movements in the markets or because we are not able to pay you. We have classified this product as 3 out of 7, which is a medium-low risk class. This rates the potential losses from future performance at a medium-low level, and poor market conditions are unlikely to impact our capacity to pay you.



### LEGAL NOTICE

One of the purposes of this document is to serve as advertising material.

This publication does not constitute an offer to sell, purchase or subscribe to securities or other assets. The information and estimates contained herein do not constitute investment, legal and/or tax advice or any other form of recommendation. In particular, this information is not a replacement for suitable investor and product-related advice and, if required, advice from legal and/or tax advisers. Detailed information about the fund(s) can be found in the sales prospectus as well as in the articles of association, management regulations or contract conditions, in conjunction with the latest respective audited annual report and semi-annual report, if the latter is published later than the most recent annual report. These documents form the sole binding basis for any purchase. The said documents and the Key Information Document (PRIIP-KID) are available free of charge in English and German (and, as required, further languages) from the respective management company or the custodian/depositary or from agents in those countries where the funds have been admitted for distribution. You can view the aforementioned documents at any time via https://www.fvsinvest.lu/. For the summary of investor rights with additional information regarding legal disputes, please refer to the website https://www.fvsinvest.lu/investor-rights. The management company may make any country-specific adjustments to the distribution authorisation, including the revocation of distribution regarding its investment funds.

The information contained and opinions expressed in this publication reflect the views of Flossbach von Storch at the time of publication and are subject to change without prior notice. Forward-looking statements reflect the judgement and future expectations of Flossbach von Storch. Actual performance and results may, however, differ materially from such expectations. All information has been compiled with care. However, no guarantee is given as to the accuracy and completeness of information and no liability is accepted. The value of any investment can fall as well as rise and you may not get back the amount you invested. In connection with the brokerage of fund units/shares, Flossbach von Storch and/or its distribution partners may receive reimbursements from costs charged to the fund by the management company in accordance with the relevant sales prospectus. The tax treatment of the investment depends on the investor's personal circumstances and may be subject to change. For more information please consult your professional tax adviser.

The units/shares issued by this fund may only be offered for purchase or sold in jurisdictions in which such offer or sale is permitted. Accordingly, the units/shares of this fund must not be offered for purchase or sold neither within the USA nor to or for the account of US citizens or US persons domiciled in the USA. Additionally, the units/shares issued by this fund must not be offered for purchase or sold to "US-Persons" and/ or entities, which are owned by one or more "US-Persons" based on the definitions set out in the "Foreign Account Tax Compliance Act (FATCA)". This document and the information contained herein must not be distributed in the USA. The distribution and publication of this document as well as the offer or sale of the fund's units/shares may also be subject to restrictions in other jurisdictions.

The latest net asset value (NAV) of the fund can be obtained from the management company's website.

Past performance is not a reliable indicator of future performance.

The document issued in German is legally binding. This English translation is only for the purpose of convenience.

A comprehensive glossary of topics and terms (in German) can also be found at http://www.flossbachvonstorch.com/glossar/.

© 2025 Flossbach von Storch. All rights reserved.

**CATEGORY: MULTI ASSET** Data as per 31 July 2025

CH LI ADVERTISEMENT | Page 4 of 4

#### CONTACTS FOR INVESTORS

## Sales and information agent in Germany

Flossbach von Storch SE Ottoplatz 1, 50679 Cologne Germany

Phone: +49. 221. 33 88-290

E-Mail: info@fvs.com

Web: www.flossbachvonstorch.de

# Sales and information agent in Austria

Flossbach von Storch SE Zweigniederlassung Österreich (Austrian Branch) Schottenring 2-6, 1010 Vienna Austria

Phone: +43. 1. 253 70 18-0

E-Mail: info@fvs.com Web: www.flossbachvonstorch.at

## Paying agent in Austria

Erste Bank der oesterreichischen Sparkassen AG

Am Belvedere 1, 1100 Vienna

Austria

#### Contact in Switzerland

Flossbach von Storch Invest S.A., Vertretung Zürich Fraumünsterstrasse 21, 8001 Zurich

Switzerland

Phone: +41, 44, 21 73-700 E-Mail: info.ch@fvsag.com Web: www.flossbachvonstorch.ch

## Representative in Switzerland

FIRST INDEPENDENT FUND SERVICES AG Feldeggstrasse 12, 8008 Zurich Switzerland

Phone: +41. 44. 20 61-640

E-Mail: info@fifs.ch

## Paying agent in Switzerland

Banque Cantonale de Genève Quai de L'Île 17, 1204 Geneva

Switzerland

## Paying agent in Liechtenstein

VP Bank AG

Aeulestrasse 6, 9490 Vaduz

Liechtenstein