INVESTMENT STRATEGY

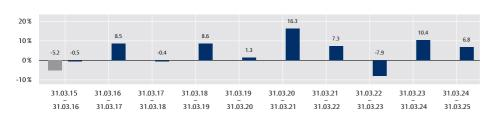
The Fund pursues an **active investment approach**. The Fund Manager can invest flexibly in the asset classes that appear attractive from his/her point of view in the respective capital market environment; the equity component is at least 25 per cent.

The basis for asset allocation is the Fund's own **independent investment world view**. The Fund deliberately does not follow any benchmark index. The primary objective is to generate sustainably attractive returns. Whether an individual investment is attractive is assessed within the framework of a thorough company analysis.

The **risk-reward ratio** is decisive for every investment decision; the potential return must clearly overcompensate for any risk of loss. The portfolio structure is based on the five guidelines of the Flossbach von Storch Pentagram diversification, quality, flexibility, solvency, and value. The composition of the portfolio is made by the Fund Manager exclusively in accordance with the criteria defined in the investment policy and is regularly reviewed and adjusted if necessary.

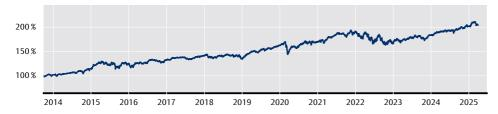
The investment strategy includes in-house valuation models, ESG integration, engagement, and the exercise of voting rights. In addition, exclusion criteria defined within the Sub-Fund's investment policy are taken into account. The Sub-Fund is categorized as an Article 8 product within the definition of the Disclosure Regulation (EU) 2019/2088 (SFDR). For detailed information on the objectives and investment policy, please refer to the current Sales Prospectus and the Key Information Document (PRIIP-KID).

ANNUAL PERFORMANCE IN EUR (IN %)



Share class (net) in consideration with the maximum issue surcharge of 5 %Share class (gross)

PERFORMANCE IN EUR SINCE 1 OCTOBER 2013 (GROSS, IN %)



ACCUMULATED AND ANNUALISED PERFORMANCE IN EUR (GROSS, IN %)

	1 month	2025 YTD*	2024 YTQ*	1 year	3 years	5 years	10 years	inception 01.10.13
Accumulated	-3.2%	+1.0 %	+9.9%	+6.8%	+8.6%	+35.6%	+60.6%	+103.9%
Annualised				+6.8%	+2.8%	+6.3 %	+4.8 %	

Source: Depositary and Flossbach von Storch, status: 31.03.25

EXPLANATORY NOTES REGARDING PERFORMANCE

Gross fund performance (BVI method) takes into account all costs incurred at fund level (for example, management fees), net fund performance also takes into account the subscription fee. Further costs may be charged individually at customer level (e.g. custody fees, commissions and other charges). Example calculation (net method): An investor wishes to buy shares with capital of f(0.00). Based on a maximum subscription fee of 5%, 6% ow will be deducted from their investment as a one-off initial charge. In addition, custody fees may also be applied, which will further reduce the investor's return. The level of custody fees can be found in your bank's schedule of fees and services. Please refer to the cost details presented in this document to determine the maximum subscription fee for the share class of the sub-fund. The reference index is merely informative. It does not constitute any obligation from the fund manager to track the index or achieve the same performance. Past performance is not a reliable indicator of future performance.

CATEGORY: MULTI ASSET Data as per 31 March 2025

DE AT LU ADVERTISEMENT | Page 1 of 4

Securities ID No. (WKN)	A1W17X		
ISIN	LU0952573300		
Valor number	21968022		
Domicile	Luxembourg		
SFDR Category	Article 8		
Share class	I		
Fund currency	EUR		
Share class currency	EUR		
Launch date	1 October 2013		
Financial year end	30 September		
Income utilisation	Distribution		
Authorised for distribution	AT, CH, DE, LI, LU		
Fund type	UCITS / FCP		
Fund assets	EUR 11.07 billion		
Redemption price	EUR 187.12		
Minimum initial investment	EUR 1,000,000.00		
Minimum subsequent investment	none		
Costs ¹			
Ongoing charges	0.87 % p.a.		
which includes a management fee of	0.72 % p.a.		
Transaction costs	0.04 % p.a.		
	Up to 10% of the gross unit value performance, but no more than 2.5% of the average value of the sub-fund's assets during the accounting period, provided that th gross unit value at the end of an a counting period exceeds the unit value at the end of the preceding accounting periods of the last 5 years (see the prospectus for further details). The payment is mad annually at the end of the accouning period.		
Performance fee	counting period, provided that to gross unit value at the end of ancounting period exceeds the univalue at the end of the preceding accounting periods of the last 5 years (see the prospectus for further details). The payment is madannually at the end of the accounting the country of the properties o		
Redemption fee	counting period, provided that to gross unit value at the end of ancounting period exceeds the univalue at the end of the preceding accounting periods of the last 5 years (see the prospectus for further details). The payment is madannually at the end of the accouning period.		
	counting period, provided that the gross unit value at the end of an counting period exceeds the unit value at the end of an exceunting periods of the last 5 years (see the prospectus for further details). The payment is mad annually at the end of the accouning period. 0.00 % up to 3.00 % ne units to be purchased for		

Partial tax exemption for investors resident in Germany

Balanced mutual funds: at least 25 % of the value of the sub-fund is invested in equity investments. (Pursuant to Section 2 paragraph 7 German Investment Tax Act)

MANAGEMENT COMPANY

Flossbach von Storch Invest S.A. 2, rue Jean Monnet

2180 Luxembourg, Luxembourg www.fvsinvest.lu

DEPOSITARY

BNP PARIBAS, Succursale de Luxembourg

60, avenue J.F. Kennedy, L-1855 Luxembourg, Luxembourg

¹ In addition to the management fee, the fund is charged further costs such as transfer agent fees, transaction costs, and various other charges. Further information about ongoing and one-off costs can be found in the key information document (PRIIP-KID), the sales prospectus, and the most recent annual report.

* YTD: Most recent month-end performance since the beginning of the year YTQ: Performance since the beginning of the year to the end of the most recent quarter

TOP 10 EQUITY POSITIONS (IN %)

1.	DEUTSCHE BÖRSE	3.99%
2.	RECKITT BENCKISER GROUP	3.76%
3.	BERKSHIRE HATHAWAY B	3.30%
4.	MERCEDES-BENZ GROUP	2.95 %
5.	UNILEVER	2.78%
6.	NESTLE	2.54%
7.	ROCHE HOLDING	2.53 %
8.	DIAGEO	2.48 %
9.	BMW ST	2.43 %
10.	ADIDAS	2.39%
Total		29.15%

TOP 10 SECTORS FOR EQUITIES (IN %)

1.	Consumer Staples	21.48%
2.	Financials	19.43 %
3.	Consumer Discretionary	18.29%
4.	Health Care	15.15 %
5.	Information Technology	12.89%
6.	Industrials	9.66%
7.	Communication Services	2.03 %
8.	Materials	1.06 %
Tota	al	99.99%
Sour	co: Dopositary and Florebach you Storch	


Source: Depositary and Flossbach von Storch, status: 31.03.25

Source: Depositary and Flossbach von Storch,

status: 31.03.25

At present 64 securities are included in the portfolio, of which 52 are equities.

ASSET ALLOCATION (IN %)



* Please note: equity index derivatives may include futures and delta-weighted options on indices Source: Depositary and Flossbach von Storch.

status: 31.03.25

CURRENCIES AFTER HEDGING IN EUR (IN %)

USD	46.42 %
EUR	37.36%
GBP	6.24%
CHF	6.16%
INR	1.11%
DKK	1.01 %
CAD	0.96 %
JPY	0.50 %
SEK	0.25 %
Total	100.01 %

Source: Depositary and Flossbach von Storch, status: 31.03.25

MONTHLY COMMENTARY

US President Donald Trump and his administration caused a great deal of unrest on the capital markets in March. The global MSCI World equity index (measured in US dollars) lost 4.6%, with investors in the euro area also suffering from a significant devaluation of the US dollar. In total, they had to accept a loss of more than 8% in just four weeks with the MSCI World, the highest monthly decline since the outbreak of the Coronavirus pandemic five years ago. There were also some historic movements in the bond market, but these were more prevalent in Europe. While 10-year US Treasuries ended March unchanged at 4.2% compared to the previous month, yields on German Bunds with the same maturity rose by 0.3 percentage points to 2.7% due to the de facto suspension of the debt brake. Gold continued to rise due to geopolitical uncertainties and reached a new record high of USD 3,124 at the end of March.

This year's decline in the global equity market is mainly due to share-price losses in the USA, where the shares of the companies in the benchmark S&P 500 index lost USD 2.6 trillion in value in the first quarter. The so-called "Magnificent Seven" stocks, which include large-cap US technology companies, recorded particularly large losses. The trigger for the latest market dislocations is likely to have been Donald Trump's attempts to protect the local economy from foreign competition by imposing tariffs. While technology companies may have limited exposure to trade penalties, the increased uncertainty caused by the wrangling in Washington is also a reason for many investors to be more cautious, and not just regarding technology stocks. This is because new tariffs would be a hindrance to the global and also the US economy. The USA has already experienced several years of high inflation, so that further price increases by companies as a consequence of new tariffs would be a corresponding burden.

The Fund outperformed the global equity market in March. The rise in the price of gold contributed to this, which mitigated declines in equities. We continue to hold 9.9 % of the Fund volume in gold (not physical) and continue to see the precious metal as protection against geopolitical and monetary policy risks. The equity allocation at the end of the month was 72.4 %. Due to a hedge on the S&P 500 index, the net allocation after this hedge is around seven percentage points lower. The biggest value stabilizers in March were primarily defensive consumer stocks, such as Nestlé and Unilever, both of which were up. Shares in the largest portfolio position, Deutsche Börse, also rose last month. Stocks in the consumer discretionary segment that would be affected by tariffs performed negatively. These included BMW and Nike, for example.

CATEGORY: MULTI ASSET Data as per 31 March 2025

DE AT LU ADVERTISEMENT | Page 2 of 4

FUND MANAGEMENT



"Active, benchmark independent portfolio management always starts with a blank sheet of

Dr. Bert Flossbach Simon Jäger, CFA Dr. Kai Lehmann, CFA Jonas Nahry Dr. Tobias Schafföner

AWARDS

Morningstar Rating™ overall*:



* Morningstar Rating™ overall: © (2025) Morningstar Inc. All rights reserved. The information contained herein: (1) is protected by copyright for Morningstar and / or its content providers; (2) may not be copied or distributed, and (3) is not guaranteed with regard to its accuracy, completeness, or timeliness. Neither Morningstar nor its content providers are liable for any damages or losses that may result from the use of this information. Ratings refer to the previous month.

For more information on Morningstar's ratings, please visit:

http://www.morningstar.co.uk/uk/help/Methodol ogy.aspx

The Morningstar Rating shown here is based on a so-called "Track Record Extension". This extension of the performance history implies that a back-calculation has taken place. The performance which is given dates back to before the launch of these sub-funds. The simulated performance corresponds to the methodology which is set out in the relevant Morningstar Extended Performance Methodology Paper. For more information please go to:

http://www.morningstar.co.uk/uk/glossary/12610 6/track-record-extension.aspx

status: 28.02.25



OPPORTUNITIES

- + Flexible investment policy without benchmarking.
- + Risk is broadly diversified by investing in a range of asset classes (e.g. equities, bonds, convertible bonds and precious metals indirect). Market potential can be exploited by investing across a wide range.
- + Investing in assets denominated in a foreign currency can have a positive impact on unit values as a result of exchange rate movements.
- + Derivatives can be used to increase potential yields.
- + Precious metals [indirect] (e.g. in the form of gold) can be used to increase potential yields.

RISKS

- Market risks: The securities in which the Management Company invests the sub-fund assets present opportunities for gain but also the possibility of risk. The ESG criteria restrict the selection of target investments in terms of category and number, sometimes considerably. If a sub-fund invests directly or indirectly in securities and other assets, it is subject to many general trends and tendencies on the markets, which are sometimes attributable to irrational factors, particularly on the securities markets. Losses can occur when the market value of the assets decreases against the cost price. If a unit holder disposes of units in a sub-fund at a time when the quoted price of the sub-fund assets is less than at the time of investment, then the unit holder will not recover the full value of the investment. While each sub-fund constantly strives to achieve growth, growth cannot be guaranteed. The risk exposure of the investor is, however, limited to the sum invested. There is no obligation to make additional capital contributions beyond investors' investments.
- Currency risks: If a sub-fund holds assets which are denominated in foreign currencies, it shall be subject
 to currency risk. In the event of a devaluation of the foreign currency against the reference currency of
 the subfund, the value of the assets held in foreign currencies shall fall.
- Credit risks: The fund may invest part of its assets in bonds. The issuers of these bonds could become insolvent, causing the bonds to lose some or all of their value.
- Interest change risks: Investing in securities at a fixed rate of interest is connected with the possibility
 that the current interest rate at the time of issuance of a security could change. If the current interest
 rate increases as against the interest at the time of issue, fixed rate securities will generally decrease in
 value. Conversely, if the current interest rate falls, fixed rate securities will increase.
- Risks relating to the use of derivatives: The fund may enter into derivative transactions for the purposes listed in the key information document (PRIIP-KID) and the sales prospectus. This means increased opportunities, but also increased risk of losses. The use of derivatives to hedge against losses may also reduce the profit opportunities of the fund.
- Risks of precious metals and commodities: Precious metals and commodities may be subject to greater price fluctuations. Trading prices may also fall.

Please read the Prospectus and particularly the RISK WARNINGS section and the specific annex of the subfund to understand the risks and benefits of this product.

CATEGORY: MULTI ASSET Data as per 31 March 2025

DE AT LU ADVERTISEMENT | Page 3 of 4

INVESTOR PROFILE


GROWTH-ORIENTED:

The fund is appropriate for growth-oriented investors. Due to the composition of the net subfund assets, there is a high degree of risk but also a high degree of profit potential. The risks may consist in particular of currency risk, credit risk and price risk, as well as market interest rate risks.

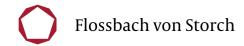
INVESTMENT HORIZON:

Long-term: over 5 years

RISK INDICATOR



The risk indicator assumes you keep the product for 5 years. The actual risk can vary significantly if you cash in at an early stage and you may get back less. The summary risk indicator is a guide to the level of risk of this product compared to other products. It shows how likely it is that the product will lose money because of movements in the markets or because we are not able to pay you. We have classified this product as 3 out of 7, which is a medium-low risk class. This rates the potential losses from future performance at a medium-low level, and poor market conditions are unlikely to impact our capacity to pay you.



LEGAL NOTICE

One of the purposes of this document is to serve as advertising material.

This publication does not constitute an offer to sell, purchase or subscribe to securities or other assets. The information and estimates contained herein do not constitute investment, legal and/or tax advice or any other form of recommendation. In particular, this information is not a replacement for suitable investor and product-related advice and, if required, advice from legal and/or tax advisers. Detailed information about the fund(s) can be found in the sales prospectus as well as in the articles of association, management regulations or contract conditions, in conjunction with the latest respective audited annual report and semi-annual report, if the latter is published later than the most recent annual report. These documents form the sole binding basis for any purchase. The said documents and the Key Information Document (PRIIP-KID) are available free of charge in English and German (and, as required, further languages) from the respective management company or the custodian/depositary or from agents in those countries where the funds have been admitted for distribution. You can view the aforementioned documents at any time via https://www.fvsinvest.lu/. For the summary of investor rights with additional information regarding legal disputes, please refer to the website https://www.fvsinvest.lu/investor-rights. The management company may make any country-specific adjustments to the distribution authorisation, including the revocation of distribution regarding its investment funds.

The information contained and opinions expressed in this publication reflect the views of Flossbach von Storch at the time of publication and are subject to change without prior notice. Forward-looking statements reflect the judgement and future expectations of Flossbach von Storch. Actual performance and results may, however, differ materially from such expectations. All information has been compiled with care. However, no guarantee is given as to the accuracy and completeness of information and no liability is accepted. The value of any investment can fall as well as rise and you may not get back the amount you invested. In connection with the brokerage of fund units/shares, Flossbach von Storch and/or its distribution partners may receive reimbursements from costs charged to the fund by the management company in accordance with the relevant sales prospectus. The tax treatment of the investment depends on the investor's personal circumstances and may be subject to change. For more information please consult your professional tax adviser.

The units/shares issued by this fund may only be offered for purchase or sold in jurisdictions in which such offer or sale is permitted. Accordingly, the units/shares of this fund must not be offered for purchase or sold neither within the USA nor to or for the account of US citizens or US persons domiciled in the USA. Additionally, the units/shares issued by this fund must not be offered for purchase or sold to "US-Persons" and/ or entities, which are owned by one or more "US-Persons" based on the definitions set out in the "Foreign Account Tax Compliance Act (FATCA)". This document and the information contained herein must not be distributed in the USA. The distribution and publication of this document as well as the offer or sale of the fund's units/shares may also be subject to restrictions in other jurisdictions.

The latest net asset value (NAV) of the fund can be obtained from the management company's website.

Past performance is not a reliable indicator of future performance.

The document issued in German is legally binding. This English translation is only for the purpose of convenience.

A comprehensive glossary of topics and terms (in German) can also be found at http://www.flossbachvonstorch.com/glossar/.

© 2025 Flossbach von Storch. All rights reserved.

CATEGORY: MULTI ASSET Data as per 31 March 2025

DE AT LU ADVERTISEMENT | Page 4 of 4

CONTACTS FOR INVESTORS

Sales and information agent in Germany

Flossbach von Storch SE Ottoplatz 1, 50679 Cologne

Germany

Phone: +49. 221. 33 88-290 E-Mail: info@fvs.com

Web: www.flossbachvonstorch.de

Sales and information agent in Austria

Flossbach von Storch SE Zweigniederlassung Österreich (Austrian Branch) Schottenring 2-6, 1010 Vienna Austria

Phone: +43. 1. 253 70 18-0

E-Mail: info@fvs.com Web: www.flossbachvonstorch.at

Paying agent in Austria

Erste Bank der oesterreichischen Sparkassen AG Am Belvedere 1, 1100 Vienna

Austria

Contact in Switzerland

Flossbach von Storch Invest S.A., Vertretung Zürich Fraumünsterstrasse 21, 8001 Zurich

Switzerland

Phone: +41, 44, 21 73-700 E-Mail: info.ch@fvsag.com Web: www.flossbachvonstorch.ch

Representative in Switzerland

FIRST INDEPENDENT FUND SERVICES AG Feldeggstrasse 12, 8008 Zurich Switzerland

Phone: +41. 44. 20 61-640 E-Mail: info@fifs.ch

Paying agent in Switzerland

Banque Cantonale de Genève Quai de L'Île 17, 1204 Geneva Switzerland

Paying agent in Liechtenstein

VP Bank AG

Aeulestrasse 6, 9490 Vaduz Liechtenstein